

IT TAKES VISION

Working in commercial real estate takes foresight.

Glimpsing the future and recognizing that an empty office building will become a location of choice for businesses in your city - or understanding that the next big thing will happen right where you're standing - is all part of the game.

You understand the rewards and are willing to take the risks.

And your real estate agent should be focused. Focused on your goals, your business - your vision.

Your agent should not only know the risks, but advise you on how to avoid them.

RE/MAX Alliance Group commercial agents have the background.

Commercial agents typically join RE/MAX upon entering the strongest phases of their careers. They have experience, knowledge and independence that translates into client relationships built on trust.

Whether you're looking at a straightforward local transaction or for a top-notch team when it's time for you to buy, sell, lease or restructure your property interests, RE/MAX Alliance Group commercial agents are some of the most responsive and results-oriented agents in real estate. That's why RE/MAX Commercial agents close billions of dollars in transactions annually.



STATISTICALLY SPEAKING

BY THE NUMBERS

14,786

RE/MAX Commercial brokers in all market segments (agents with COMM or COMRES as primary specialty for YE2023) \$17.5B

Commercial sales and lease volume as of year 2023¹

60,000+

Worldwide commercial transactions as of year 2023

602

RE/MAX Commercial offices and divisions (with COMM or RESCOM specialty for YE2023)

A presence in 110+

countries and territories²

73

Countries with at least one commercial transaction³

#1 RE/MAX IN FLORIDA

RE/MAX AllianceGroup

2024 SUMMARY



Total Transactions **5,181**

Total Volume

\$2.7 Billion



Agent Production
Average GCI per agent

\$162,078

Average Volume per agent

\$6.87 Million

Average Transactions

per agent

13.18 Transactions





Current Agent Count **393**

Current Office Count

15



IT'S A BIG WORLD, WORK WITH THE NAME KNOWN AROUND IT

When you choose to work with a RE/MAX Commercial broker, you're choosing to tap into a global network backed by the power of one of the most recognized brands in real estate. The RE/MAX brand gives instant credibility and opens doors to properties all over the world.

A presence in over 110 countries and territories, and more than 140,000 agents, means more potential investment opportunities for you.



IT TAKES KNOWLEDGE

You see the potential - whether it's in a vacant lot, an office building, retail center or industrial park.

But to realize your vision, you need an expert.

No matter what the transaction involves. There's a RE/MAX Alliance Group commercial agent specializing in your area of interest.

Believing that knowledge is vital to success, many RE/MAX Alliance Group commercial agents hold advanced degrees and professional designations. Hundreds of RE/MAX professionals either possess or are candidates for the CCIM Institute's prestigious Certified Commercial Investment Member (CCIM) designation.

A CCIM is a recognized expert in commercial and investment real estate, and the RE/MAX Commercial relationship with CCIM adds to the power of the RE/MAX brand and to the success of every client.

And that's not all. RE/MAX Alliance Group commercial agents have access to many other comprehensive educational and training programs through their association with the RE/MAX network.

A RE/MAX Alliance Group commercial agents' knowledge will help you understand trends in your marketplace so that when you're ready to act, everything you need to know is at your fingertips.







GROWING YOUR BUSINESS?

THAT'S OUR BUSINESS.

Unlike other brands, you won't be confined to a single commercial sector here. Our commercial brokers have access to comprehensive asset experience, providing insights across diverse listings and allowing you to explore multiple property types if you choose.

Empower your inner entrepreneur with RE/MAX Commercial.



OUR PROPERTY REACH HELPS YOU DIVERSIFY













AREAS OF SPECIALIZATION

Acquisition

Disposition

Leasing Services

Distressed Properties

Business Brokerages

Property Management

Consulting

remaxcommercial.com

The RE/MAX Commercial website features thousands of commercial listings across all asset types from around the globe.

RESOURCE FULL

In today's market, staying ahead is key to maximizing your investment. RE/MAX Commercial provides brokers with cutting-edge tools and the latest resources to help keep you at the forefront. With expertise spanning multiple areas of specialization, not just a select few, our brokers can help you uncover more opportunities to help grow your portfolio.

Our resourcefulness works. RE/MAX Commercial represents thousands of leading organizations and individual investors in sales, closing over \$17.5 billion global commercial sales and lease volume from over 60,000 transactions worldwide in 2023.

Our brokers stay laser-focused - so you stay cutting edge.



IT TAKES PARTNERING WITH THE BEST

Reputations are earned and at RE/MAX Alliance Group, we are proud of our well established reputation for exceptional customer service. For more than 25 years we have adapted to ever changing real estate market conditions and provided the most professional and comprehensive real estate services to our clients.

Complete Real Estate Services Offered:

- Residential Sales & Leasing
- Property Management
- Commercial Real Estate
- In-House
 - Mortgage Company
 - Title Company
 - Real Estate Attorney
 - Full Service Marketing Department
 - Advanced Educational Tools
 - 24 Hour a Day Broker and Manager Support

NATIONAL MARKET SHARE

2024 RE/MAX[®] vs. THE INDUSTRY

Choose the brand with outstanding agents, leading brand awareness and an unmatched global presence.

	NATIONAL, FULL-SERVICE BROKERAGE BRANDS					
	TRANSACTION SIDES PER U.S. AGENT (LARGE BROKERAGES) ¹	U.S. TRANSACTION SIDES ²	U.S. BRAND AWARENESS (UNAIDED) ³	COUNTRIES & TERRITORIES	OFFICES WORLDWIDE	AGENTS WORLDWIDE
RE/MAX	11.8	629,373	36.4%	110+	9,022	144,835
REALTY	8.6	N/A	0.1%	5	500	8,000
ERA	6.1	71,935	1.6%	39	2,400	43,400
COMPASS	6.0	177,716	3.2%	1	500	29,744
BERKSHIRE HATHAWAY HOMESERVICES	5.8	N/A	7.3%	13	1,600	51,000
kw.	5.6	N/A	14.5%	59	1,100	189,000
Sotheby's INTERNATIONAL REALTY	5.3	112,582	3.3%	84	1,100	26,600
G [*]	5.0	486,273	21.2%	40	2,900	101,000
CENTURY 21	5.0	233,374	30.9%	84	12,000	135,000
Better Mund Gardens. REALESTATE	5.0	59,782	2.2%	6	400	12,000
exp [*]	4.8	355,052	1.6%	24	N/A	90,000
HOMESMART.	2.6	N/A	0.1%	1	200	26,000
REDFIN	N/A	46,549	11.4%	2	55	N/A
Weichert.	N/A	N/A	1.6%	1	500	14,000
REALTYONEGROUP	N/A	N/A	0.5%	20	400	19,000

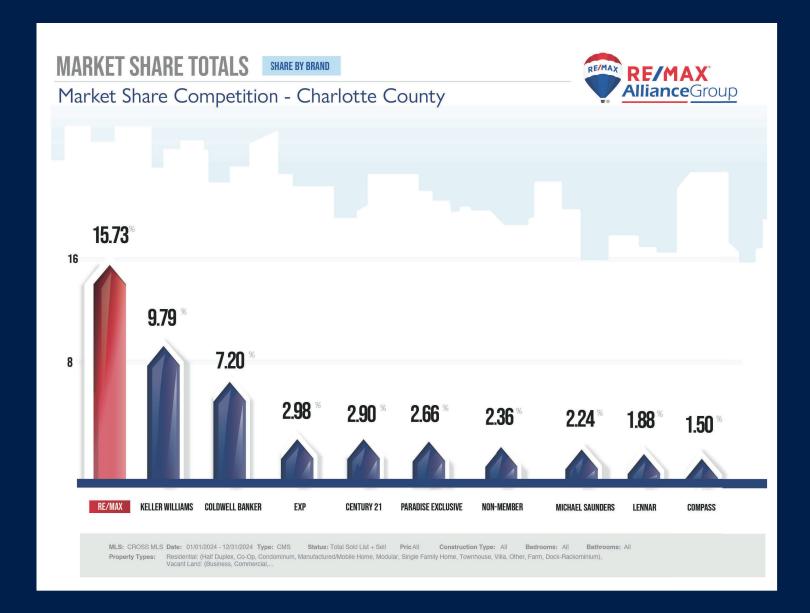
N/A = Data not publicly available.

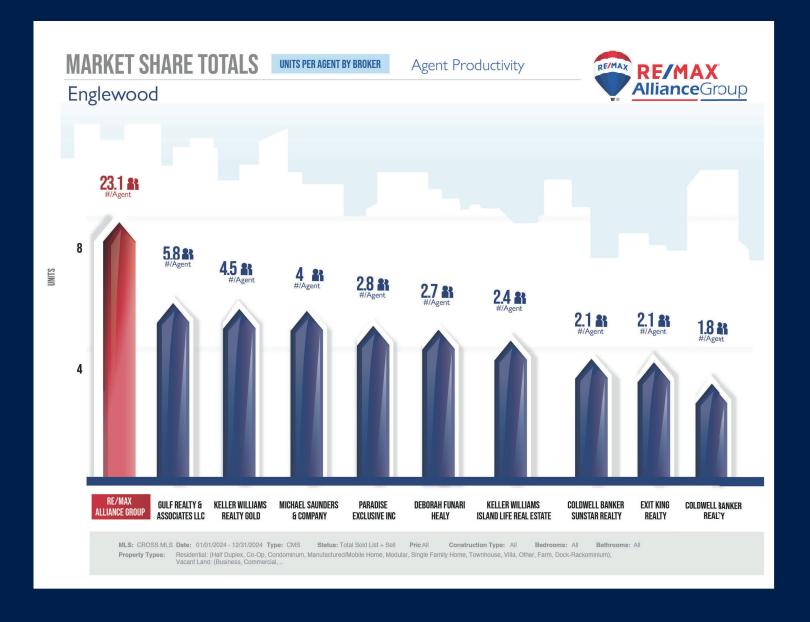


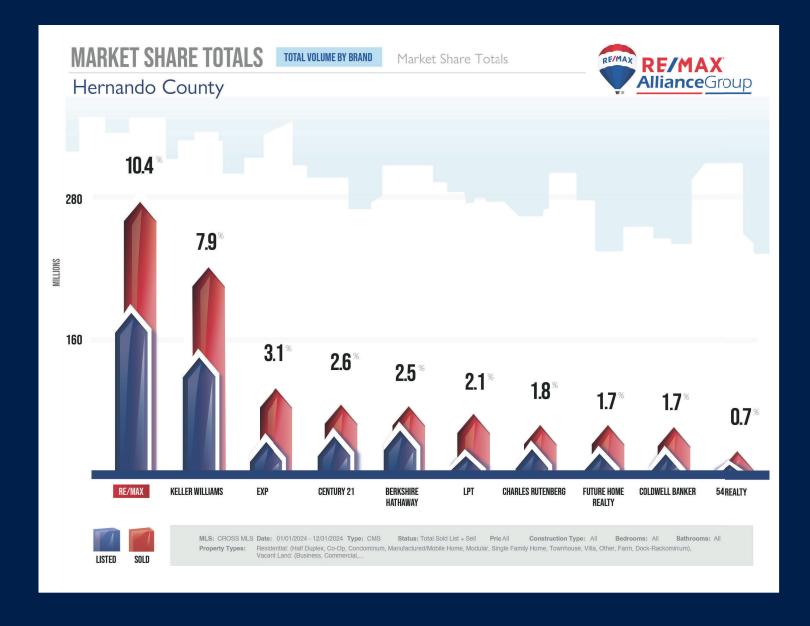


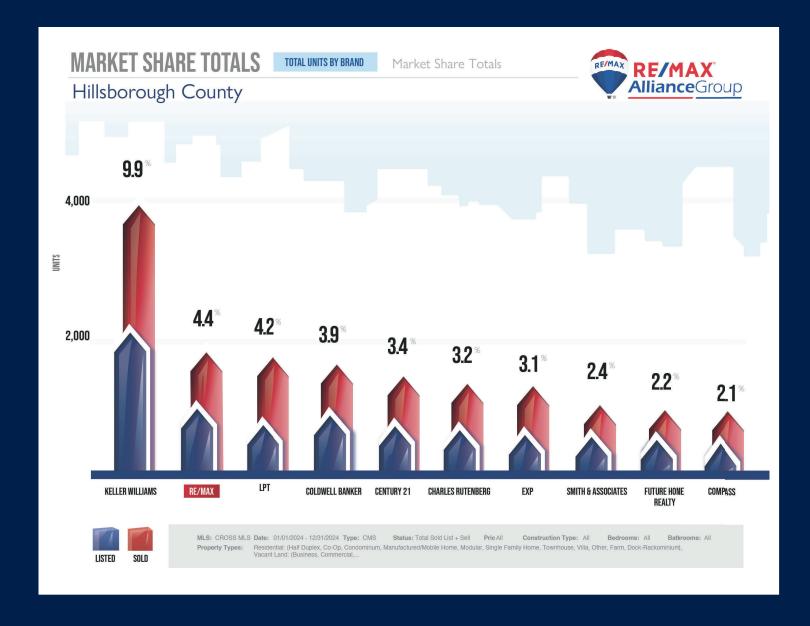
Unstoppable Starts Here

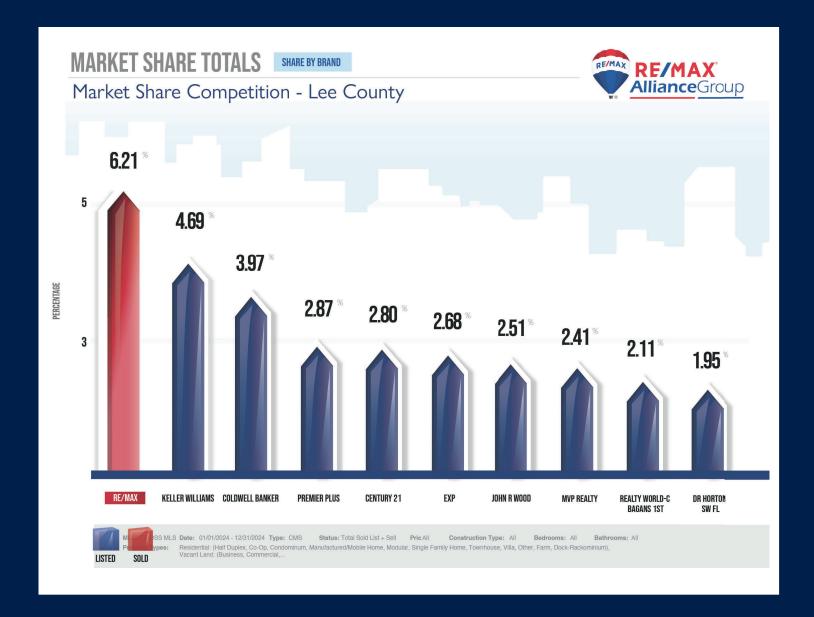
Data is full-year or as of year-end 2023, as applicable. Except as noted, Coldwell Banker, Century 21, ERA, Sotheby's and Better Homes and Gardens data is as reported by Anywhere Real Estate Inc. on SEC 10-K. Annual Report for 2023; other competitor data is from company websites and industry reports. 'Transaction sides per agent calculated by RE/MAX based on data from 2024 RealTrends Verified Best Brokerages, citing 2023 transaction sides for the 1,327 participating U.S. brokerages that closed 500 transaction sides, excluding 65 who did not report or publish active licensees. Coldwell Banker includes Anywhere Advisors Group. For the following competitors, averages were calculated by RE/MAX based on the 2024 RISMedia Power Broker Top 1,000, citing 2023 totals for residential transaction sides and agents for the 1,000 largest participating U.S. brokerages ranked by sales volume: Compass. "Totals for Sotheby's, Coldwell Banker, Century 21, ERA, Better Homes & Gardens and RE/MAX include commercial transactions. *MMR Strategy Group study of unaided awareness among buyers, sallers, and those planning to buy or sell; asked, when they think of real estate brands, which ones come to mind? @2024 RE/MAX, LLC. Each Office Independently Owned and Operated. 24_310

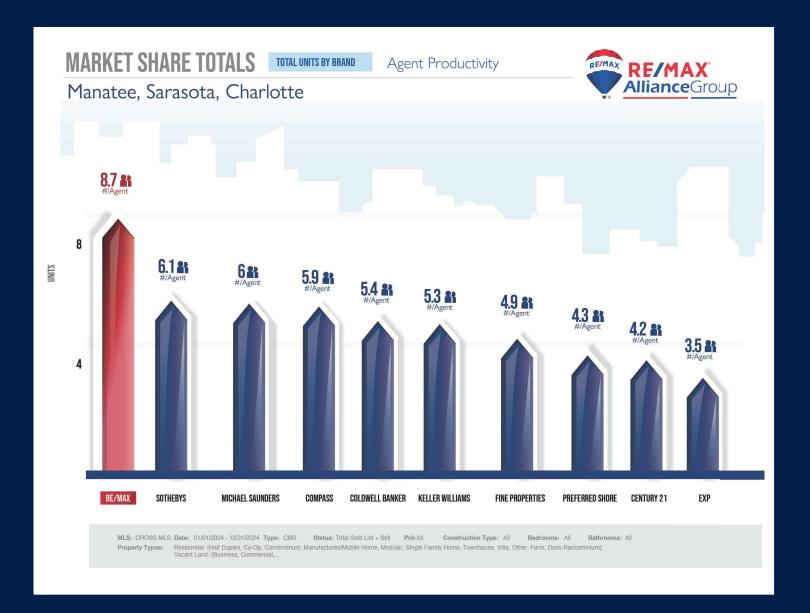


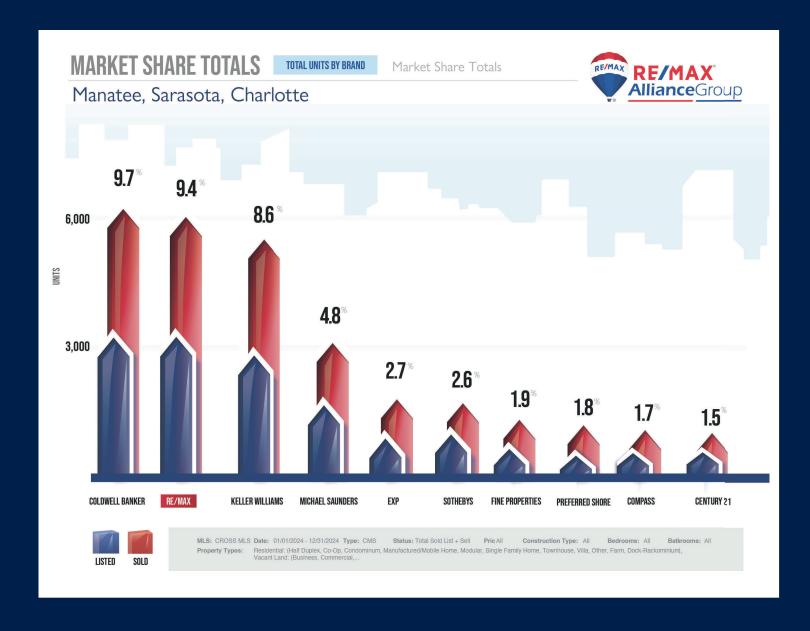












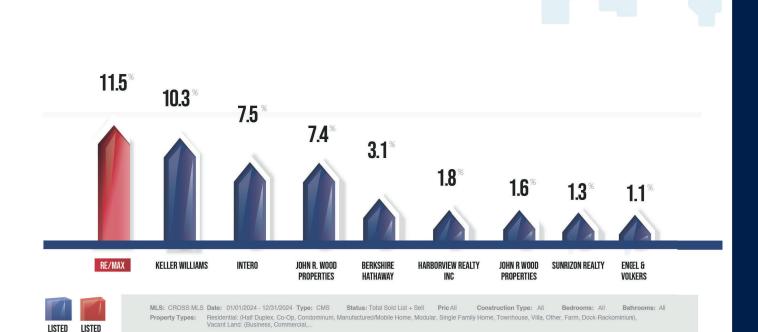
MARKET SHARE TOTALS

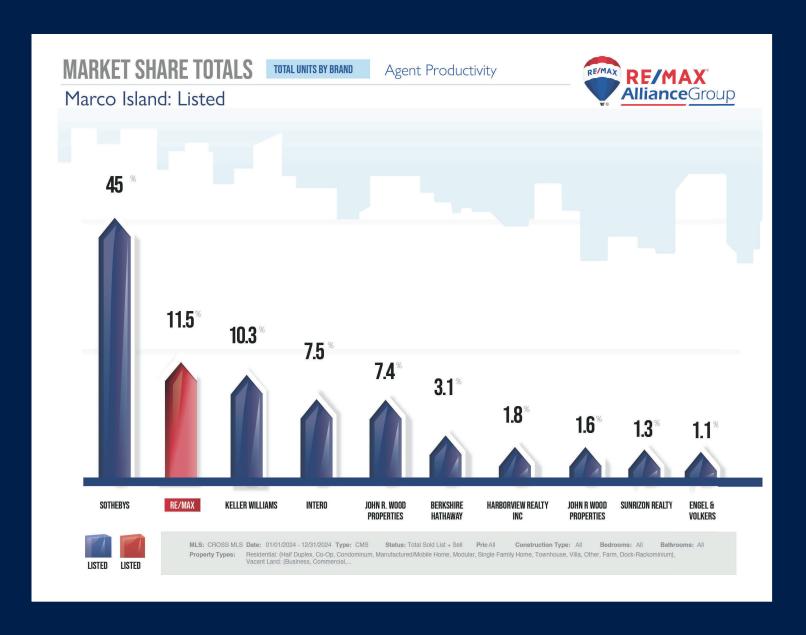
Marco Island: Listed

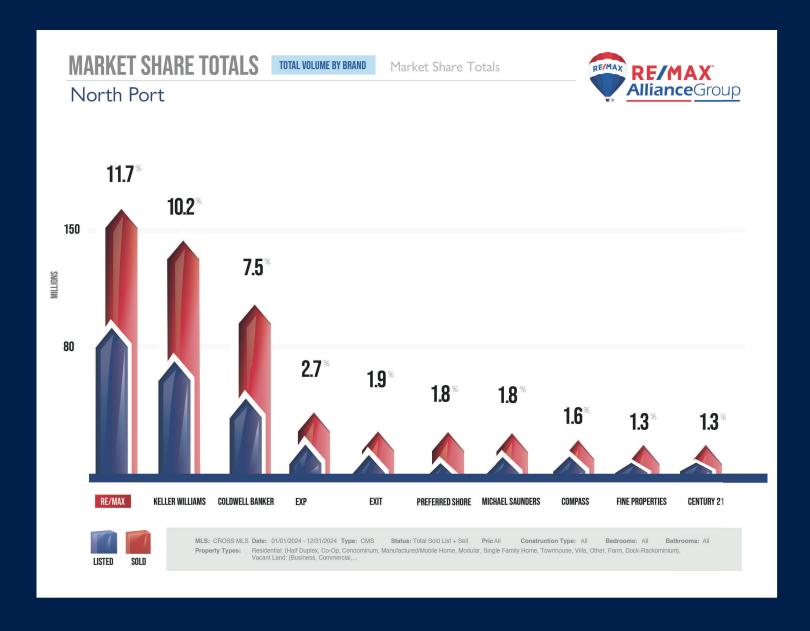
TOTAL UNITS BY BRAND

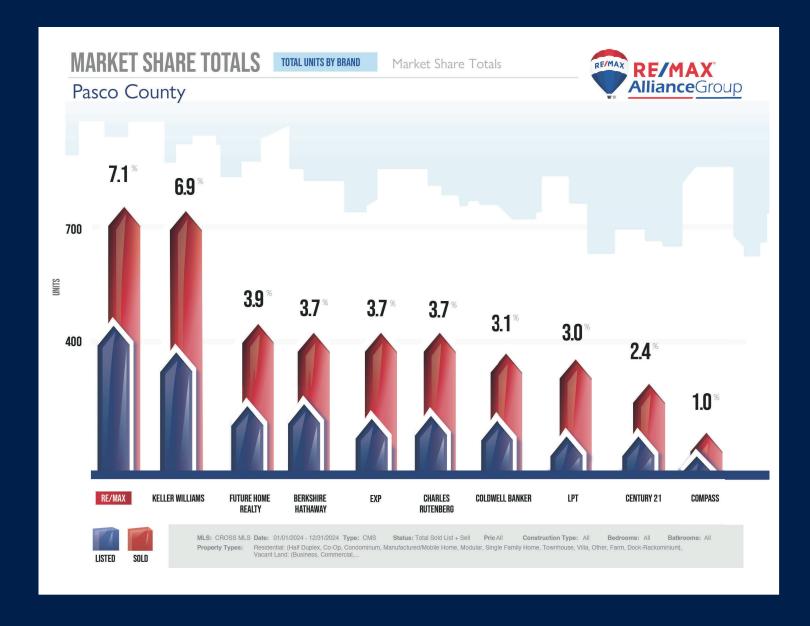
Agent Productivity

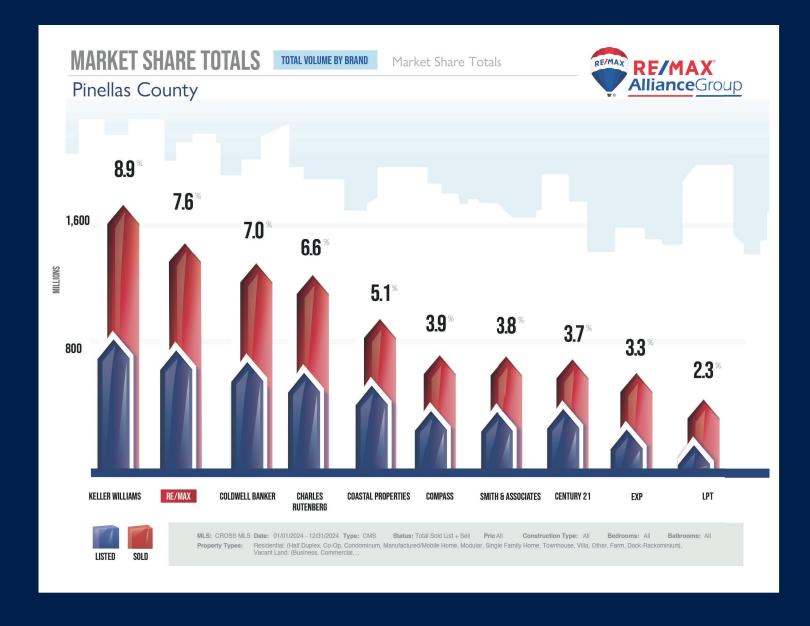


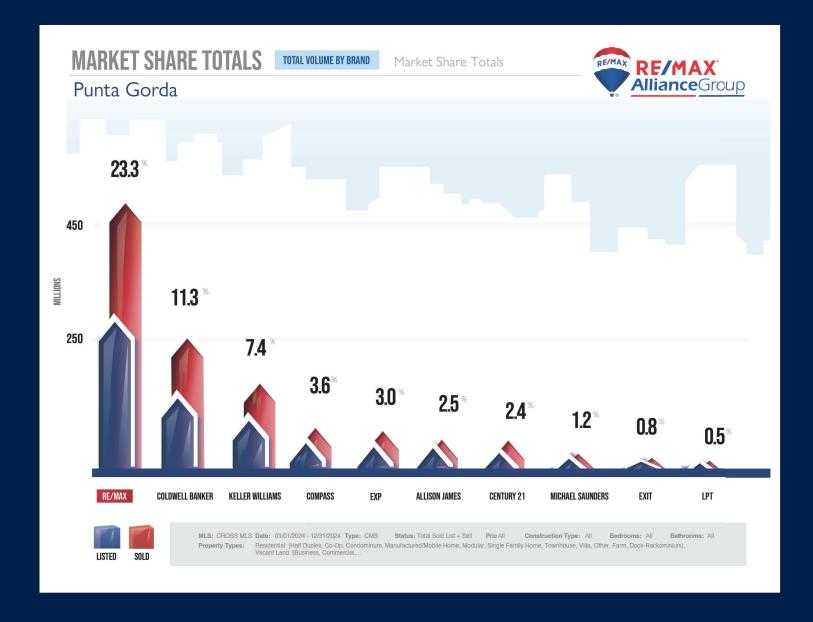


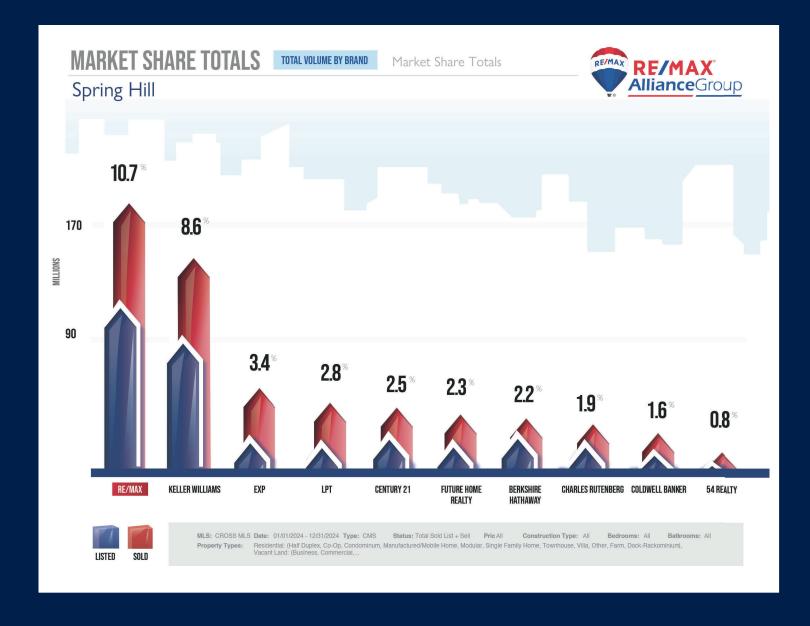


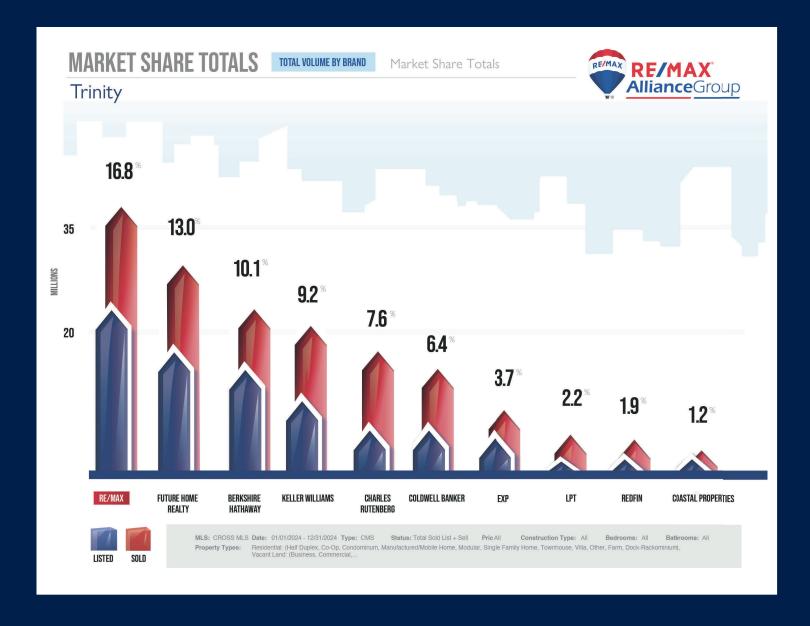


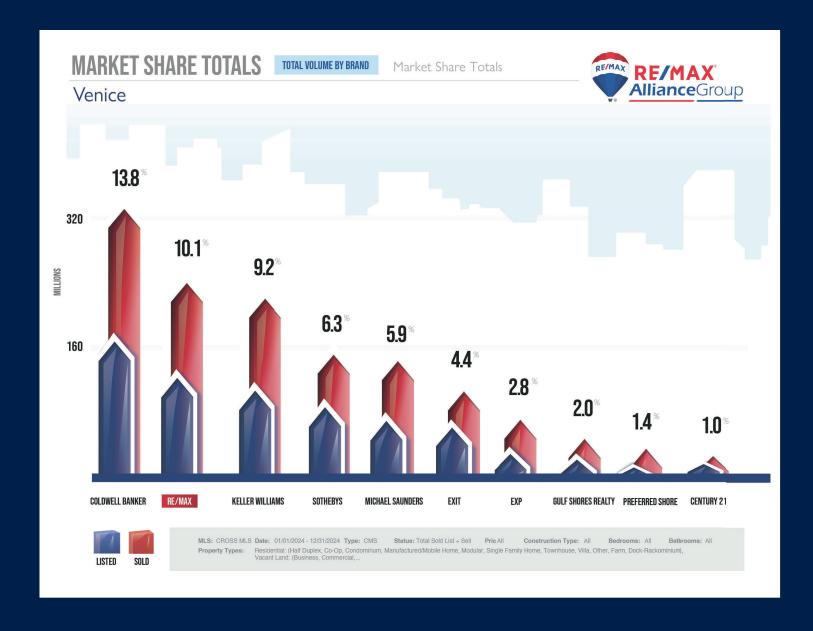
















SPRING HILL

TRINITY

LUTZ

TAMPA

RIVERVIEW

ANNA MARIA ISLAND

BRADENTON

LAKEWOOD RANCH

SARASOTA

VENICE

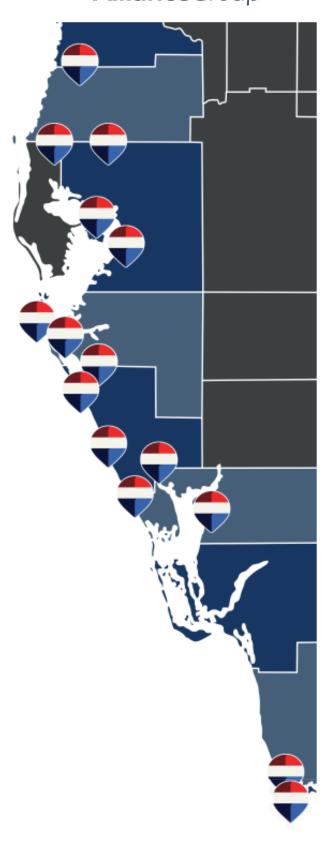
NORTH PORT

ENGLEWOOD

PUNTA GORDA

MARCO ISLAND NORTH

MARCO ISLAND SOUTH



IT TAKES EXPOSURE

remax.com

With over 138 million visits in 2023, www.Remax.com has become a leading real estate resource for consumers. Associates are notified immediately when a visitor has expressed interest or requested a showing on your property.

RealNex Marketplace Pro
All COM and COMRES Individuals
have access to MAX/Tech Commercial
powered by RealNex. Maximize your
commercial real estate success with
RealNex's powerful suite of tools,
including advanced marketing and
listing solutions, CRM integration,
professional presentations, and more.

cmail

All of the commercial listings on remax.com are gaining heightened exposure in an e-mail report that reaches thousands of brokers, investors and other commercial real estate professionals.

MFCRE

The MFCRE shares commercial real estate information in FL. It's a database of commercial property listings & recent sale/lease comparables, and a tool for research, marketing, communicating & networking among commercial real estate professionals.



COMMERCIAL THAT BUILDS COMMUNITIES

For over 30 years, RE/MAX has proudly partnered with Children's Miracle Network Hospitals® to change kids' health and future. Each year, the lives of over 12 million children are positively impacted by this partnership.

RE/MAX commercial brokers and residential agents have raised over \$200 million through the Miracle Commercial Property and Miracle Home programs to support the 170 CMN Hospitals throughout US and Canada.¹

Visit cmn.org to learn more about how our commercial brokers can participate in the Miracle Property program and make a donation after each closed transaction.

We put our money where the miracles are — and give back in a big way.





WE ARE INDUSTRY LEADERS

TOP 10

Companies with the most CCIM Designees²

TOP 25

Lipsey Company's Top Brand Survey³



U.S. and Canada combined. *According to The CCIM Institute, as of December 2023. *Lipsey's 202 Ton 25 Commercial Real Estate Brand Survey

